Submittal Data: System 24RULX ABU24RULX & AOU24RLX



Job Name:	Location:			
Purchaser:				
Engineer:				
Submitted To:	For:	□ Reference	□ Approval	Construction

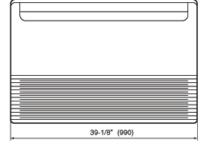
Submitted By:


Capacities:

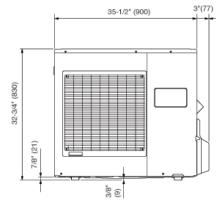
*	
Cooling	22,200 BTU/h
Min/Max Cooling	5,000-27,300BTU/h
Outdoor Design Temperature F ^o DB/WB	95/75
Heating	24,000 BTU/h
Min/Max Heating	5,000-29,000BTU/h
Outdoor Design Temperature Fo DB/WB	47/43
HSPF	8.5
SEER	15.0
EER Cooling/Heating	9.9/10.2
Low Ambient Temp. Fo Cooling/Heating	0/14
Voltage/Frequency/Phase	208-230/60/1
Indoor Unit:	
Noise Level Cooling <i>db</i> (<i>A</i>) - <i>H</i> / <i>M</i> / <i>L</i>	47/43/38
Noise Level Heating <i>db</i> (<i>A</i>) - <i>H</i> / <i>M</i> / <i>L</i>	47/43/38
Weight	62 lbs.
Outdoor Unit:	
Noise Level db (A) - Cooling/Heating	53/55
Recommended Fuse Size	20A
Min. Ampacity	15.4A
Running Current Cooling (Rated/Max)	9.8/12.5
Running Current Heating (Rated/Max)	10.2/12.5
Weight	141 lbs.
Refrigerant Piping:	
Max Ht. Difference	66 ft.
Max Total or Combined Length	165 ft.
Discharge Vapor Line (O.D.)	3/8 in.
Suction (O.D.)	5/8 in.

Note: Figures are based on 230 Volts

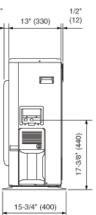
OUTLINE AND DIMENSIONS







7-7/8" (199) 1-1/4" (31) 13" (330)



Standard Features:

- Six year compressor warranty
- Two year parts warranty
- Wireless Remote Control
- Auto Louver: 4 Way
- Energy saver
- Refrigerant R410A
- Optional Wired Remote Control

- 24 Hour Timer
- Built in Low Ambient
- Auto Restart/ Reset
- Auto Mode; Dry Mode
- Fresh Air Intake
- Cold Prevention
- Pump Down Operation

Notes: