

Inverter Driven Heat Pump

36,000 BTU Multi Position AHU

Job Name		
Location	Dat	e
Engineer		ol
Submitted To	Constructio	n
Submitted By	Unit N	0
Reference	Drawing N	0

PRODUCT FEATURES

Up to 1.0" WC

2-Wire Wired Remote Controls

Aluminum Indoor Unit Coil

True four position : Up,Down,Right/Left

Long Lineset Lengths (up to 246')

Low Air Leakage Rate (2% or less)

Built in Base Pan Heater

Heating operation rated down to -15°F outdoor temperature

Integral Electric Heat Kit - Optional Airzone Zoning Kit - Optional

MODEL NUMBERS					
Indoor Unit			AMUG36LMAS		
Outdoor Unit			AOUH36LMAH1		
System			36LMAH1M		
EFFICIENCIES					
SEER			17.3		
SEER 2			17.1		
EER			11.5		
EER 2			11		
HSPF			11		
HSPF 2			10.4		
COP	kW/kW		3.9		
COP	Btu/hW		13.3		
COP2	kW/kW		3.76		
COP2	Btu/hW		12.8		
OUTDOOR TEMPERATURE OPERATION RANGE					
Cooling	°F(°C)	-5 to 115 (-21 to 4			
Heating	1 (C)	-15 to 75 (-26 t			
CAPACITIES					
Cooling	Rated		33000		
Cooming	Min.–Max.	Btu/h	13,000–39,000		
Heating	Rated	Dtu/II	38000		
	Min.–Max.		15,000–52,000		
LINESET REQUIREMENT	S				
Connection Method			Flare		
Liquid	in (mm)		Ø 3/8 (Ø 9.52)		
Gas	()		Ø 5/8 (Ø 15.88)		
Pre-charge length			98 (30)		
Minimum Length	ft (m)	16 (5)			
Max. length		246 (75)			
Max. height difference			98 (30)		
INDOOR DIMENSIONS 8	& WEIGHT				
Net (H × W × D)	in (mm)		57 × 21 × 21-11/16		
Gross (H × W × D)			57-1/8 × 23 × 26-1/2		
Net Weight	IL (1)		132 (60.0)		
Gross Weight	lb (kg)		146 (66.0)		
OUTDOOR DIMENSIONS	& WEIGHT	ı			
Net (H x W x D)			52-1/2 × 38-3/16 × 14-9/16		
Gross (H x W x D)	in (mm)	59-5/16 × 41	I-7/8 × 18-13/16 (1,506 × 1,064 × 478)		
Net Weight	1	236 (107)			
Ib (kg)			230 (107)		

lb (kg)

Gross Weight

Effective Date:





Warranty Information



7 Year Compressor, 5 Year Parts out-of-the-box Warranty



10 Year Compressor, 10 Year Parts Warranty when registered within 60 days of installation in a residence



12 Year Compressor, 12 Year Parts Warranty when registered within 60 days of installation in a residence, and installed by a Fujitsu Elite contractor

ACCESSORIES	
UTY-RNRUZ*	Wired Remote Controller
UTY-RSRY	Simple Remote Controller
UTY-RHRY	Simple Remote Controller
UTY-LBTUM	IR Receiver Kit with Wireless Remote Controller
UTY-XSZX	Remote Sensor Unit
UTY-XWZXZG	External Connect Kit
UTY-XCSX	External Input and Output PCB
UTY-XWZXZJ	Wire Kit
UTY-VTGX	Network Converter
UTY-TTRXZ1	Thermostat Converter
UTY-VMSX	Modbus Converter

Due to continuous product improvements, specifications are subject to change without notice. Please log in to the Fujitsu Portal for the most up-to-date documentation https://connect.fujitsugeneral.com

12/13/2022 https://connect.fujitsugeneral.com
Fujitsu General America, Inc. • 340 Changebrige Rd, Pine Brook, NJ 07058 • Toll Free: (888) 888-3424 • www.fujitsugeneral.com

260 (118)



AIRSTAGE

FUITSU

Inverter Driven Heat Pump

36,000 BTU Multi Position AHU

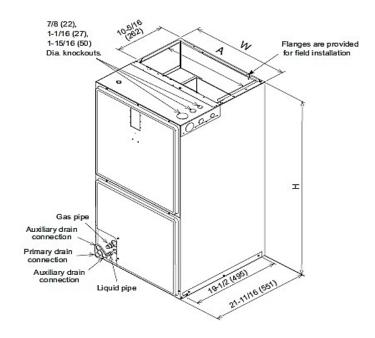
FAN DATA				
		HIGH		1,200 (2,039)
	Cooling	MED	CFM (m3/h)	740 (1,257)
		LOW		590 (1,002)
Indoor Unit Airflow rate		QUIET		490 (833)
illuooi oilit Allilow late	Heating	HIGH		1,200 (2,039)
		MED		740 (1,257)
		LOW		590 (1,002)
		QUIET		490 (833)
Outdoor Unit Airflow	Cooling			3,767 (6,400)
rate	Heating			3,649 (6,200)
SOUND PRESSURE				
		HIGH	dB (A)	41
	Cooling	MED		30
		LOW		27
Indoor Unit		QUIET		24
	Heating	HIGH		40
		MED		35
		LOW		28
		QUIET		26
Outdoor Unit	Cooling			52
	Heating			53
REFRIGERANT				21121
Type R410A				
Charge	lb oz			10 lb 9 oz
9 4				4800
Oil Type POE (RB68)				

ELECTRICAL SPEC	IFICATIONS			
Voltage/Frequency/Phase				208/230 V ~ 60 Hz
Available Voltage Range				187–253 V
Current	Cooling	Rated		13.4
Current	Heating	Rated		13.2
Maximum Operat	ina Current	Cooling		23.9
Maximum operac	ing current	Heating	A	32.9
Starting current				12.8
MCA				38.7
Maximum Circuit	Breaker			40
	Cooling	Rated		3
Input Power	Cooling	Min.–Max.	kW	0.85-3.66
input rower	Heating	Rated	KVV	2.96
	ricating	Min.–Max.		0.90-4.96
Power Factor	Cooling Heating		%	97.3
Towerractor				97.5
OTHER				
Moisture Remova		pints/h (L/h)	6.6 (3.1)	
Energy Star				No
	Material		LDPE	
Drain hose	Tip diameter	in (mm)	Ø1/2 (13.0) [I.D.], Ø5/8 to Ø11/16	
			(1	6.0 to 16.7) [O.D.]
	Cooling	°F (°C)	64 to 90 (18 to 32)	
Operation Range		%RH		
	Heating	°F (°C)	60 to 86 (16 to 30)	
Static pressure range		inWG (Pa)	0.08 to 1 (20 to 250)	

DIMENSIONS:

Units: In. (mm)

Indoor Unit:



Model	A (Supply duct)	W (Unit width)	H (Unit height)
AMUG36LMAS	19-1/2 (495)	21 (533)	57 (1,448)

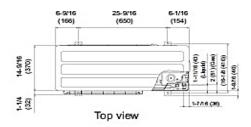
Return Opening Dimensions			
Depth			
19 3/4			

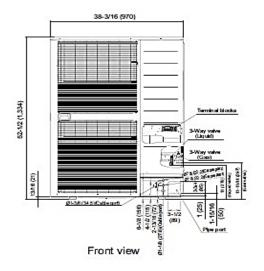
AIRSTAGE

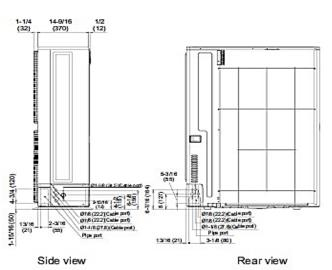
Inverter Driven Heat Pump 36,000 BTU Multi Position AHU

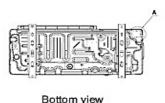
DIMENSIONS Units: In. (mm)

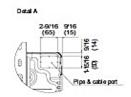
Outdoor Unit











The Fujitsu logo is a worldwide trademark of Fujitsu General Limited. The Airstage logo and name is a worldwide trademark of Fujitsu General Limited and is a registered trademark in Japan, the USA and other countries or areas. Copyright 2022 Fujitsu General America, Inc. Fujitsu's products are subject to continuous improvements. Fujitsu reserves the right to modify product design, specifications and information in this brochure without notice and without incurring any obligations.

Note: Specifications are based on the following conditions: Cooling: Indoor temperature of 80°F (26.7°C) DB/67°F (19.4°C) WB, and outdoor temperature of 95°F (35°C) DB/75°F (23.9°C) WB. Heating: Indoor temperature of 70°F (21.1°C) DB/60°F (15.6°C) WB, and outdoor temperature of 47°F (8.3°C) DB/43°F (6.1°C) WB. Pipe length: 25°ft. (7.5m), Height difference: 0ft. (0m) (Outdoor unit – indoor unit).